

April 2015

Multilayer Balun

For 1710-1990MHz

HHM1516

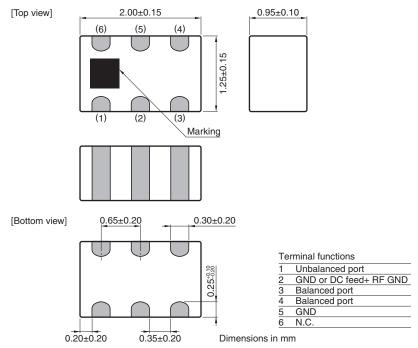
2.0×1.25mm [EIA 0805]*

* Dimensions Code JIS[EIA]

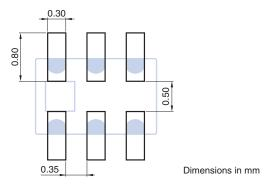
Multilayer Balun For 1710-1990MHz

HHM1516

SHAPES AND DIMENSIONS



RECOMMENDED LAND PATTERN



O RoHS Directive Compliant Product: See the following for more details related to RoHS Directive compliant products. http://product.tdk.com/en/environment/rohs/

Conformity to RoHS Directive

公TDK

[•] All specifications are subject to change without notice.

[•] Before using these products, be sure to request the delivery specifications.

HHM1516

ELECTRICAL CHARACTERISTICS

Item	Frequency Range (MHz)	Min.	Тур.	Max.	
Unbalanced Port Characteristic Impedance (Ω)		50 (Nominal)			
Balanced Port Characteristic Impedance (Ω)			200 (Nominal)		
Return Loss at Unbalanced Port (dB)	1710 to 1990	10	—	—	
Phase Balance (deg.)	1710 to 1990	170	_	190	
Amplitude Balance (dB)	1710 to 1990	-1.0	_	1.0	
Insertion Loss (dB)	1710 to 1990		_	1.0	

TEMPERATURE RANGE

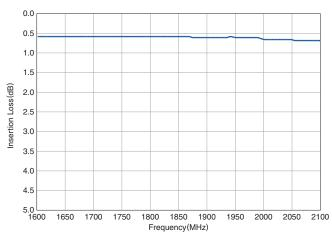
Operating temperature	Storage temperature
(° C)	(°C)
-40 to +85	-40 to +85

All specifications are subject to change without notice.Before using these products, be sure to request the delivery specifications.

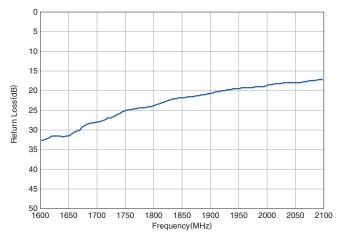
HHM1516

FREQUENCY CHARACTERISTICS





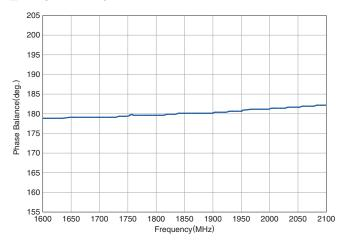
RETURN LOSS



5 4 3 2 Amplitude Balance(dB) 1 0 -1 -2 -3 -4 -5 1600 1950 2000 2050 2100 1650 1700 1750 1800 1850 1900 Frequency(MHz)



AMPLITUDE BALANCE

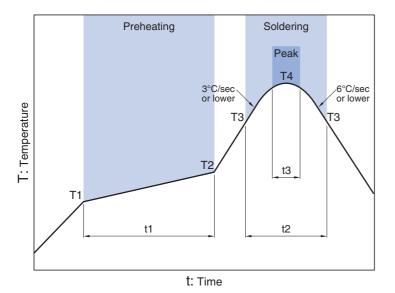


All specifications are subject to change without notice.

• Before using these products, be sure to request the delivery specifications.

⊗TDK

RECOMMENDED REFLOW PROFILE



Soldering Preheating Critical zone (T3 to T4) Peak Temp. Time Temp. Time Temp. Time T1 T2 **T**4 t3* t1 ТЗ t2 150°C 200°C 60 to 120sec 217°C 60 to 120sec 240 to 260°C 30sec max.

 * t3 : Time within 5°C of actual peak temperature

The maximum number of reflow is 3.

All specifications are subject to change without notice.Before using these products, be sure to request the delivery specifications.

REMINDERS FOR USING THESE PRODUCTS

Before using these products, be sure to request the delivery specifications.

SAFETY REMINDERS

Please pay sufficient attention to the warnings for safe designing when using these products.

▲ REMINDERS

The products listed on this catalog are intended for use in general electronic equipment (AV equipment, telecommunications equipment, home appliances, amusement equipment, computer equipment, personal equipment, office equipment, measurement equipment, industrial robots) under a normal operation and use condition.

The products are not designed or warranted to meet the requirements of the applications listed below, whose performance and/or quality require a more stringent level of safety or reliability, or whose failure, malfunction or trouble could cause serious damage to society, person or property.

Please understand that we are not responsible for any damage or liability caused by use of the products in any of the applications below or for any other use exceeding the range or conditions set forth in this catalog.

- (1) Aerospace/Aviation equipment
- (2) Transportation equipment (cars, electric trains, ships, etc.)
- (3) Medical equipment
- (4) Power-generation control equipment
- (5) Atomic energy-related equipment
- (6) Seabed equipment
- (7) Transportation control equipment

- (8) Public information-processing equipment
- (9) Military equipment
- (10) Electric heating apparatus, burning equipment
- (11) Disaster prevention/crime prevention equipment
- (12) Safety equipment
- (13) Other applications that are not considered general-purpose applications

When using this product in general-purpose applications, you are kindly requested to take into consideration securing protection circuit/ equipment or providing backup circuits, etc., to ensure higher safety.

All specifications are subject to change without notice.

[·] Before using these products, be sure to request the delivery specifications.